
Monster CHRISTMAS

Write a letter to Father Christmas with your wishlist for this Christmas


Dear Fa	ather Chr	istmas,




ACTIVITY BASED ON **Monster** CHRISTMAS, BY GILES ANDREAE AND NIKKI DYSON

CHRISTMAS CHRISTMAS

Decorate the cracker below with festive patterns or pictures using your brightest pencils Design Your Own Christmas Cracker









CHRISTMAS CHRISTMAS

brightest colouring pencils Christmas card Colour in and decorate the with your






someone special

you cut out the car and send it to

an adult to help Why not ask




ACTIVITY BASED ON Monster CHRISTMAS, BY GILES ANDREAE AND NIKKI DYSON

Illustrations © Nikki Dyson, 2020





Colour in the magical Christmas scene



© 2021 Rainbow Magic Limited © 2021 HIT Entertainment Limited Illustrations © 2021 The Watts Publishing Group Limited



Find out more about the Rainbow Magic books orchardseries books.co.uk/rainbow-magic



Activity inspired by Rainbow Magic: Christmas Sparkle Collection





Colour in Jayda the Snowboarding Fairy



© 2021 Rainbow Magic Limited © 2021 HIT Entertainment Limited Illustrations © 2021 The Watts Publishing Group Limited



Find out more about the Rainbow Magic books at orchardseries books.co.uk/rainbow-magic



Activity inspired by Rainbow Magic: Jayda the Snowboarding Fairy



COLOUR IN SANTA'S SLEIGH

Help the elves get Santa's sleigh ready by using your brightest pencils to colour it in.











Colour, decorate and cut out your very own 'Santa, please stop here' sign.

Don't forget to add extra glitter so he can see it in the dark!







Activity based on *The Night Before the Night Before Christmas* and *The Night After Christmas* by Kes Gray and Claire Powell

CHRISTMAS CARD DOT-TO-DOT

You'll need card, a glue stick, scissors, and an adult's help for this activity!

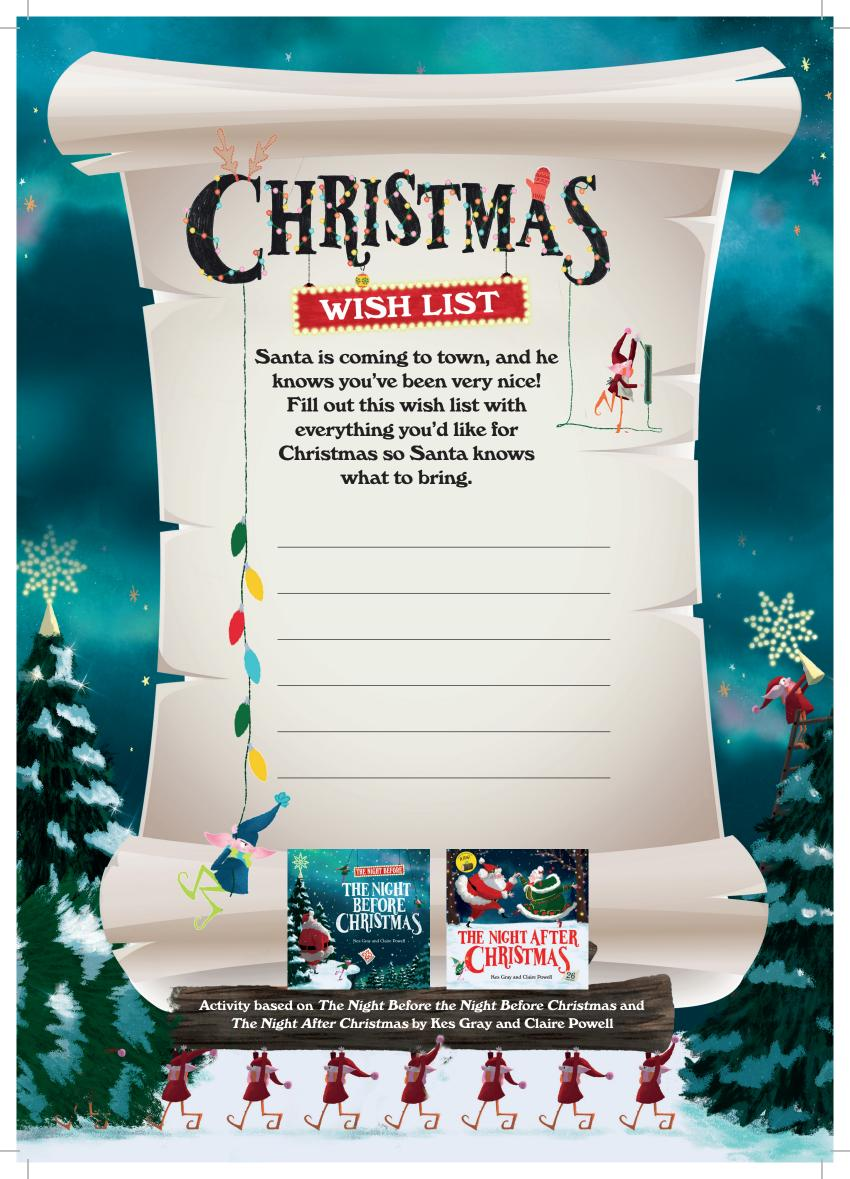
Connect the dots and colour in the picture below. Once you've done this, ask a grown-up for help to cut it out. Then fold your piece of card down the middle and stick your picture onto the front. Remember to write a merry message inside, and now your Christmas card is complete!







Activity based on *The Night Before the Night Before Christmas* and *The Night After Christmas* by Kes Gray and Claire Powell




SANTA'S WORKSHOP SEARCH AND FIND

Uh-oh, things are very cluttered in Santa's workshop! Help the elves find these five toys in the picture below. Once you've found them all, you could choose some new ones to test your friends.

CAN YOU FIND:

A blue yo-yo A pirate ship A doll with ginger hair Red-edged sombrero A baby's pram








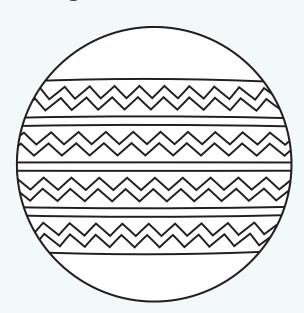
Activity based on The Night Before the Night Before Christmas and The Night After Christmas by Kes Gray and Claire Powell




Colour, decorate and design these Christmas baubles with your brightest colouring pencils, glitter, sequins, pompoms or anything else you can think of!

Then ask an adult to cut them out and hang them on your tree using thin ribbon or string.











Activity based on *The Night Before the Night Before Christmas* and *The Night After Christmas* by Kes Gray and Claire Powell

REINDEER WHO?

Fill in the missing letters to discover the reindeers' names. If you get stuck, you'll find some clues in the story!

D_S_ER

_ A _ C E _

PR_N_E_

V_X_N


_ O _ E T

CU_I_

_ONN_R B_I_Z_N







Activity based on The Night Before the Night Before Christmas and The Night After Christmas by Kes Gray and Claire Powell

Resources for Reception

PHONICS

- Look at the pages where Wilf is helped by each animal. Do the children know what these animals are? Have fun making up sounds that the animals could make e.g. clicks for the narwhal, a bellowing sound for the walrus.
- The wolves make lots of sounds too. Wilf likes to howl and grunt, and when he is cross, he huffs. Ask the children to join in making some of Wilf's wolf sounds with you!
- Sing favourite animal-themed nursery rhymes and about journeys and getting lost e.g. Hey Diddle Diddle, Bingo (B-I-N-G-O), Little Bo Peep and The Bear went over the Mountain.
- Use instruments with the children to make LOUD and quiet sounds to accompany different moments as you read the book. Then think about instruments you could use to represent each animal e.g. a cymbal for the narwhal, drum beat for the moose's movements, bells for the bear moth.
- Find and talk about the rhyming words in the story e.g. tune/moon, growl/prowl, lead/need, front/grunt, snort/short and fellow/bellow. What other words can you think of that rhyme?
- Ask the children to imagine they are Wilf. Ask them to listen to the action words you are going to sound out. They must respond by doing the actions e.g. prowl, howl, climb, jump, stretch, curl up and huddle.



Resources for Reception

COMPREHENSION

- Where do you think this story is set? What clues can you find in the book? In the images, we can get information from the landscape and the animals. The book sets the scene with phrases such as 'snow as high as their flanks' and 'Dusting diamonds of ice in a desert of white'.
- Talk about how the Wilf's feelings change throughout the story e.g. fierce, aggressive, playful, exhausted, lonely, happy, terrified, hopeful, proud, understood, confident, loved.
- Explore the meaning of the carefully crafted sentence 'A blanket of stars was his bed for the night'. Discuss how can the stars be a blanket.

Resources for Reception

VOCABULARY

- This book is full of rich, wonderful words: prowl, scaled, breathless, strayed, deafening, rolling, spinning and majestic. Find the words in the book. What do they mean?
- Have fun acting out the verbs e.g. prowl, scaled, rolling and spinning.

1. PHONICS: INITIAL LETTER SOUNDS

Match the initial letters to the names of the animals in the pictures,

e.g. W for Wolf m

n

THE WAY HOME FOR MODEL

Activity Sheet for Reception

2. COMPREHENSION: SEQUENCING EVENTS

Put the pictures in the correct order to retell the story.














PHONICS

Phase 4: Reading words blending adjacent consonants

 Make cards with the words: help, end, growl, strength, shelter, grunt, stuck, jump.

With each card:

- Sound out the word e.g. h-e-l-p
- Ask the children to repeat the sounds and blend them in to the word: h-e-l-p help
- Show the children the card. Get the children to help you put a dot under each sound/phoneme.
- Ask the children to read the word.
- Words with long vowel sounds: ask the children to find the long vowel sound. Underline it. Dot each phoneme/ sound.

Phase 5: Alternate spelling of the long /igh/sound

- Write these words on cards: night, white, icy, twilight, life, wild, light, find.
- Show the children the card. Ask the children to find the long /igh/sound. Underline it. Ensure the children link this new grapheme with the sound /igh/.
- Dot each phoneme/sound.
- Ask the children to read the word

COMPREHENSION

Wilf realises being part of the pack is more important that being a leader.

- Ask the children to think of what it's like to be part of team compared to being leading a team. Which do they enjoy more? Why? Take feedback.
- Model thinking out loud about being Wilf finding himself alone without his pack: I have fallen behind, the pack has gone on without me, I wish I had asked for help, I wish I was safe with my pack, I am scared and lost, what will I do?
- Ask the children to write about their own feelings for Wilf and the other characters into the thought bubbles on the activity sheet.

THE WAY HOME FOR WOLLT

Activity for Key Stage 1

COMPREHENSION



VOCABULARY: SOUND EFFECTS

- There are lots of onomatopeic sound effect words in the story. Some of them are written in capital letters to make them stand out. Help the children find Wilf howling in delight: ARRRRRRROOOOOOOOOOOOO, and the sound of the ice cracking: CRACK KER-EEEEAK. Have fun making the sounds effects
- The words to describe the sounds that the walrus and goose make are also onomatopoeia. Model how to say 'bellow' so it bellows, and 'honk' so it sounds like a honk! Challenge the children to find other onomatopoeic words to describe animal sounds e.g. moo, baa etc
- Rachel Bright helps us hear sounds in the story. Ask the children to think about the sounds they heard when you read: `In this echoing song' and `The wild whipping wind, it whistled its tune.'

THE WAY HOME FOR WOLLT


Spot the Difference

Can you spot five differences between the two pictures?

Circle each difference as you find it.







THE WAY HOME FOR WOLLT

Spot the Difference

Can you spot five differences between the two pictures?

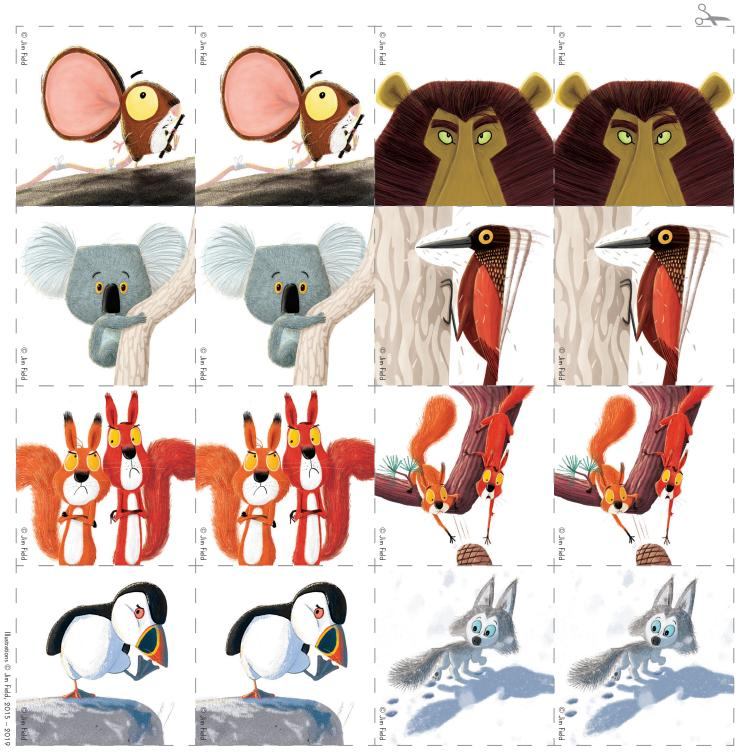
Circle each difference as you find it.




FIELD

Pairs Game

Ask an adult to help you cut out the cards, then mix them up and place face-down on a table. Take it in turns to tun over two cards at a time. If the image on the cards match, the player keeps the cards and has another go, if they don't, turn the cards back over in the same place and move on to the next player. The player with the most pairs of cards at the end wins.











Activity based on books by

Rachel and FIELD